

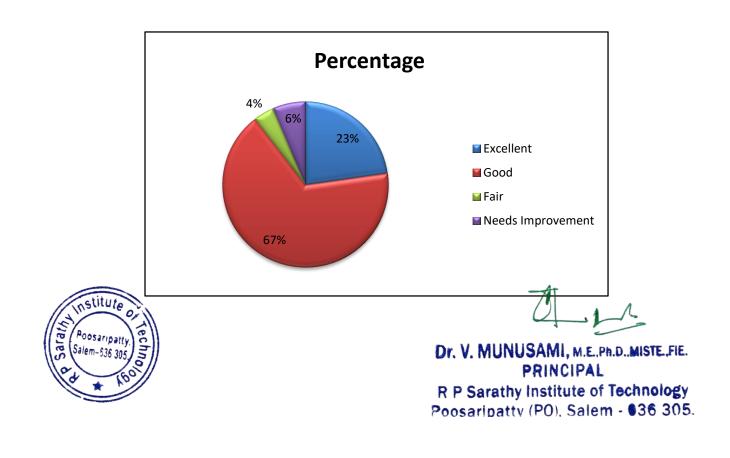
STUDENTS FEEDBACK ANALYSIS

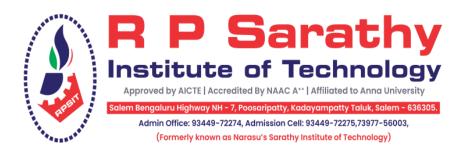
DEPARTMENT OF SCIENCE AND HUMANITIES

We have obtained feedback from the students based on curriculum and its transaction. For this purpose a Google form was created and sent to the students. In order to arrive to comprehensive results statistical tools were used. For the effective presentation of the data the analysis table along with the chart for each question is included.

Q1. In what manner you see to estimate the course manifesto that are illuminated in the curriculum?

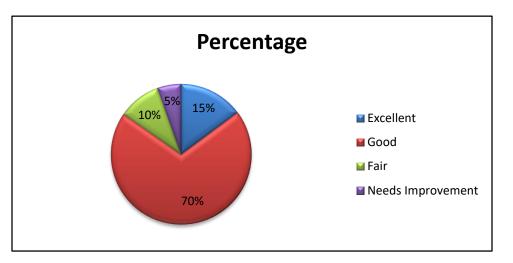
| Rating | Excellent | Good | Fair | Needs Improvement |
|------------|-----------|------|------|-------------------|
| Percentage | 23 | 67 | 4 | 6 |





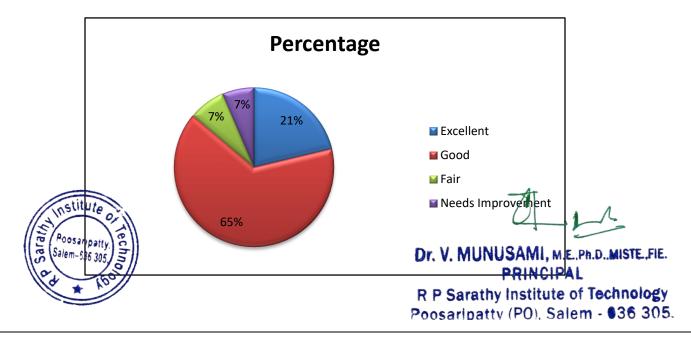
Q2. In what way do you amount the disposal of commissioned hours amid the course structure?

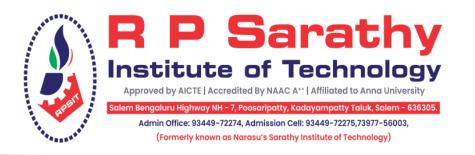
| Rating | Excellent | Good | Fair | Needs Improvement |
|------------|-----------|------|------|-------------------|
| Percentage | 15 | 70 | 10 | 5 |



Q3. In what manner do you assay the input in affiliation to physical world applications?

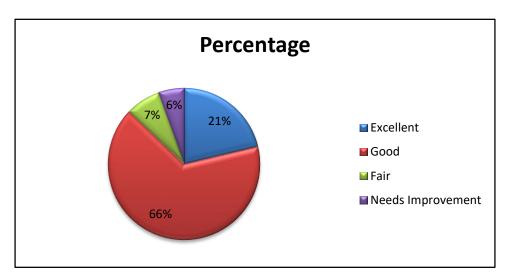
| Rating | Excellent | Good | Fair | Needs Improvement |
|------------|-----------|------|------|-------------------|
| Percentage | 21 | 65 | 7 | 7 |



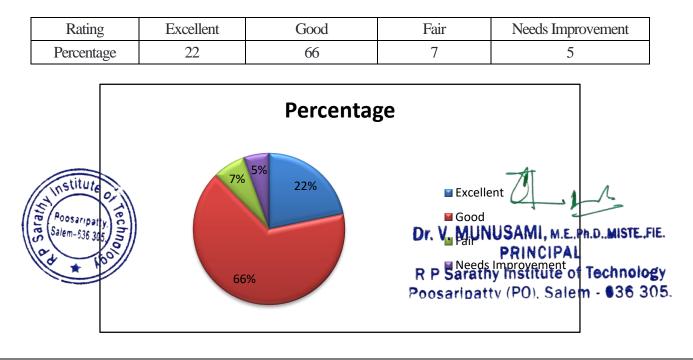


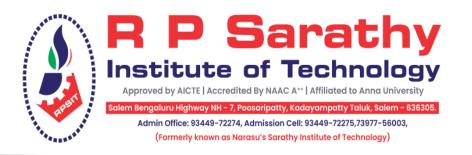
Q4. In what way do you evaluate the approach of elective course in terms of their implication to the gaining in-depth knowledge of streams?

| Rating | Excellent | Good | Fair | Needs Improvement |
|------------|-----------|------|------|-------------------|
| Percentage | 21 | 66 | 7 | 6 |



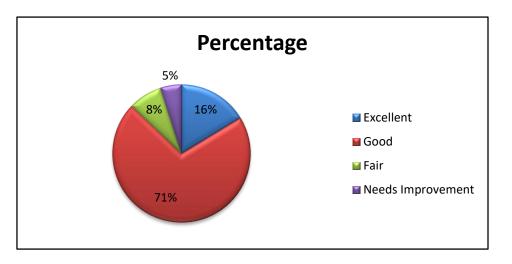
Q5. Scale the curriculum in terms of additional learning or self-learning in view of the proposal of modules.





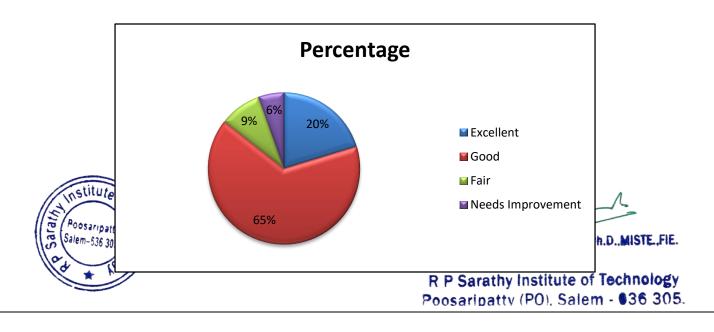
Q6. Scale the curriculum in terms of categorization of approach in view of whether the prior modules have been ensconced.


| Rating | Excellent | Good | Fair | Needs Improvement |
|------------|-----------|------|------|-------------------|
| Percentage | 16 | 71 | 8 | 5 |



Q7. Scale the curriculum in terms of weigh down on the apprentice.

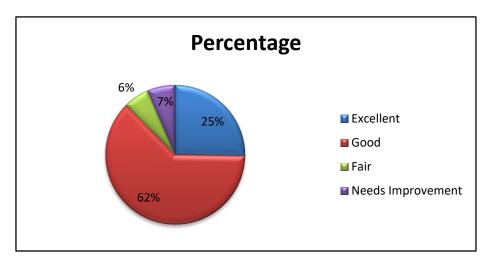
| Rating | Excellent | Good | Fair | Needs Improvement |
|------------|-----------|------|------|-------------------|
| Percentage | 20 | 65 | 9 | 6 |





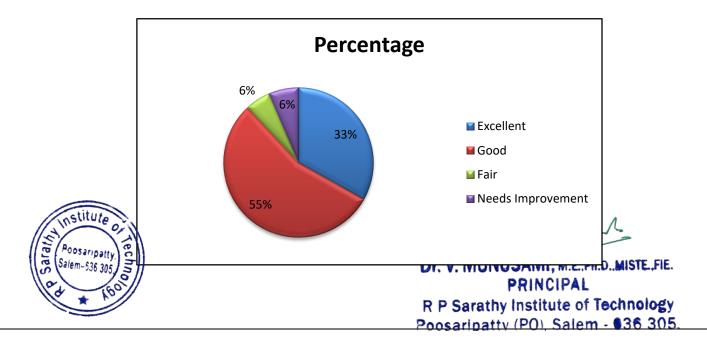
Q8. Are the books prescribed as a textbook/ Reference book related to the syllabus?

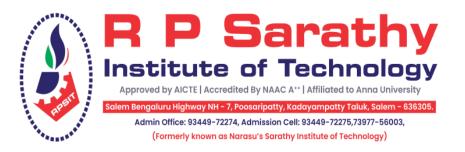
| Rating | Excellent | Good | Fair | Needs Improvement |
|------------|-----------|------|------|-------------------|
| Percentage | 25 | 62 | 6 | 7 |



Q9. Activities leading to Placement/ Entrepreneurship/ Lifelong Learning/ Field Projects and Internships

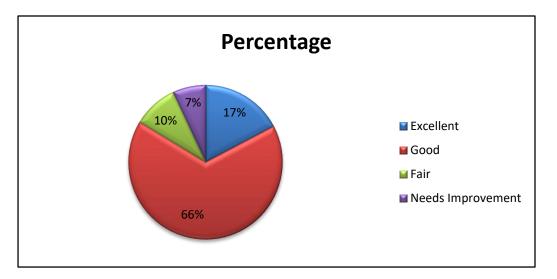
| Rating | Excellent | Good | Fair | Needs Improvement |
|------------|-----------|------|------|-------------------|
| Percentage | 33 | 55 | 6 | 6 |





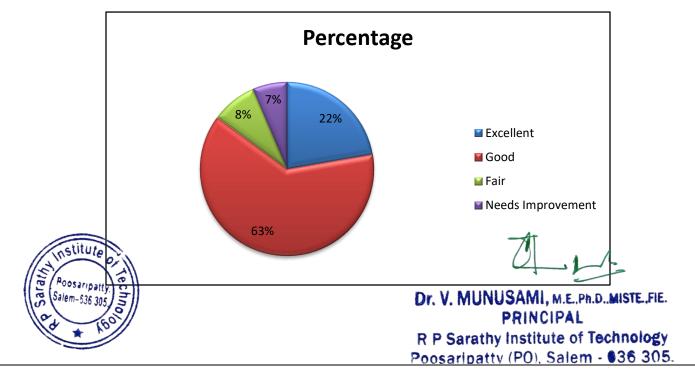
Q10. Whether syllabus is relevant to real word problems

| Rating | Excellent | Good | Fair | Needs Improvement |
|------------|-----------|------|------|-------------------|
| Percentage | 17 | 66 | 10 | 7 |



Q11. Whether the syllabus is covered with industry standards

| Rating | Excellent | Good | Fair | Needs Improvement |
|------------|-----------|------|------|-------------------|
| Percentage | 22 | 63 | 8 | 7 |





R P Sarathy Institute of Technology

Approved by AICTE | Accredited By NAAC A⁺⁺ | Affiliated to Anna University salem Bengaluru Highway NH – 7, Poosaripatty, Kadayampatty Taluk, Salem – 636305. Admin Office: 93449-72274, Admission Cell: 93449-72275,73977-56003,

(Formerly known as Narasu's Sarathy Institute of Technology)

| Question No. | Feedback Area | Rating Summary (%) | Action Taken |
|-----------------|--|---|--|
| Q1 | Estimation of course manifesto illuminated in curriculum | Excellent: 23%, Good: 67%, Fair: 4%, Needs Improvement: 6% | Conducted curriculum review sessions to ensure alignment with learning outcomes and addressed feedback from students regarding areas needing improvement. |
| Q2 | Disposal of commissioned hours amid course structure | Excellent: 15%, Good: 70%, Fair: 10%, Needs Improvement: 5% | Reorganized time distribution across topics to ensure a balanced and efficient learning experience, prioritizing complex topics while maintaining flexibility. |
| Q3 | Input in affiliation to real-world applications | Excellent: 21%, Good: 65%, Fair: 7%, Needs Improvement: 7% | Incorporated more case studies, practical examples, and project-based learning into the curriculum to strengthen its relevance to real-world scenarios. |
| Q4 | Approach of elective courses for gaining in-depth knowledge | Excellent: 21%, Good: 66%, Fair: 7%, Needs Improvement: 6% | Updated elective offerings to provide deeper subject understanding and ensure alignment with career pathways, focusing on industry trends and interdisciplinary options. |
| Q5 | Curriculum's support for additional/self-learning | Excellent: 22%, Good: 66%, Fair: 7%, Needs Improvement: 5% | Added digital learning platforms, self- paced modules, and online resources to support independent study and additional learning opportunities. |
| Q6 | Prior modules' alignment and integration | Excellent: 16%, Good: 71%, Fair: 8%, Needs Improvement: 5% | Reviewed and updated the curriculum to ensure that modules are logically sequenced and contextualized for better comprehension and flow. |



d.r.

Dr. V. MUNUSAMI, M.E., Ph.D., MISTEL, FIE. PRINCIPAL R P Sarathy Institute of Technology Poosaripatty (PO), Salem - @36 305.



R P Sarathy Institute of Technology

Approved by AICTE | Accredited By NAAC A⁺⁺ | Affiliated to Anna University alem Bengaluru Highway NH - 7, Poosaripatty, Kadayampatty Taluk, Salem - 636305. Admin Office: 93449-72274, Admission Cell: 93449-72275,73977-56003,

(Formerly known as Narasu's Sarathy Institute of Technology)

| Question No. | Feedback Area | Rating Summary (%) | Action Taken |
|-----------------|---|---|--|
| Q7 | Curriculum's load on students | Excellent: 20%, Good: 65%, Fair: 9%, Needs Improvement: 6% | Adjusted the curriculum workload to minimize undue pressure on students while maintaining academic rigor and quality. |
| Q8 | Relevance of prescribed textbooks/reference books | Excellent: 25%, Good: 62%, Fair: 6%, Needs Improvement: 7% | Reviewed and updated the list of prescribed textbooks and reference materials to better align with syllabus requirements and current industry standards. |
| Q9 | Activities related to placement, entrepreneurship, lifelong learning, and internships | Excellent: 33%, Good: 55%, Fair: 6%, Needs Improvement: 6% | Strengthened programs such as internships, field projects, and skill- building workshops to better prepare students for placement, entrepreneurship, and lifelong learning. |
| Q10 | Relevance of syllabus to real- world problems | Excellent: 17%, Good: 66%, Fair: 10%, Needs Improvement: 7% | Updated the curriculum to incorporate topics that address contemporary and practical challenges faced in the real world. |
| Q11 | Coverage of syllabus with industry standards | Excellent: 22%, Good: 63%, Fair: 8%, Needs Improvement: 7% | Conducted periodic syllabus reviews in consultation with industry experts to ensure alignment with the latest industry trends and standards. |



O_1

Dr. V. MUNUSAMI, M.E., Ph.D., MISTEL, FIE. PRINCIPAL R P Sarathy Institute of Technology Poosaripatty (PO), Salem - \$36 305.